### **NOVOSOLID**

## THE STONE THAT HOLDS YOU UP.



Waste in same material and colour



Moulding with ribs for an increases assurance of stability



Natural stone texture effect in white or slate grey

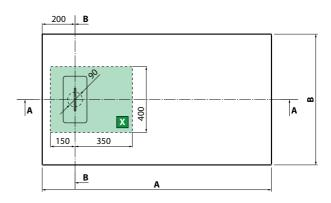




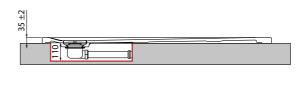
# NOVOSOLID

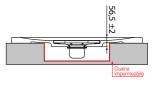
## NOVOSOLID

Dimensions	Code	Select the finishing / price	
		30	28
Ax B -2 / +3 mm		Matt White	Matt Black
80 x 80	NOS804-		
90 x 90	NOS904-		
100 x 100	NOS1004-		
100 x 80	NOS100804-		
120 x 70	NOS120704-		
120 x 80	NOS120804-		
120 x 90	NOS120904-		
120 x 100	NOS120104-		
140 x 70	NOS140704-		
140 x 80	NOS140804-		
140 x 90	NOS140904-		
140 x 100	NOS140104-		
150 x 70	NOS150704-		
150 x 80	NOS150804-		
160 x 70	NOS160704-		
160 x 80	NOS160804-		
160 x 90	NOS160904-		
160 x 100	NOS160104-		
170 x 70	NOS170704-		
170 x 80	NOS170804-		
180 x 80	NOS180804-		
180 x 90	NOS180904-		

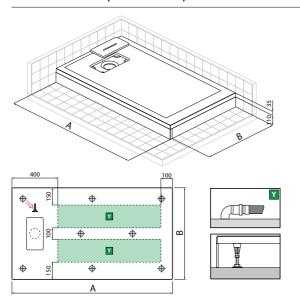


#### INSTALLATION STANDING ON FLOOR

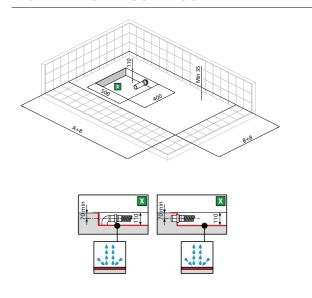




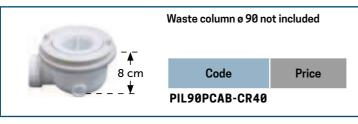
### HIGH INSTALLATION WITH ADJUSTABLE FEET AND SIDE PANELS (CUTTABLE)



#### INSTALLATION FLUSH FLOOR



#### **OPTIONAL**



For a perfect water tight use our drain PIL90PCAB-CR40, or waste columns with double lip seal.

#### INSTALLATION FLUSH FLOOR

#### INSTALLATION STANDING ON FLOOR



#### HIGH INSTALLATION WITH ADJUSTABLE FEET AND SIDE PANELS (CUTTABLE)



#### **OPTIONAL**

#### Kit raised panels

- 1 short side panel 90 cm + 1 long side panel
- Panel height 11 cm

r arior riorgine ±	± 0111			
Finishing	Long panel dimension	Cut size min-max	Code	Price
Matt White	100	70-100	PANPFLNS03-30	
Matt Black	100	70-100	PANPFLNS03-28	
Matt White	150	100-150	PANPFLNS02-30	
Matt Black	150	100-150	PANPFLNS02-28	
Matt White	180	150-180	PANPFLNS01-30	
Matt Black	180	150-180	PANPFLNS01-28	

#### REPAIR KIT



#### **OPTIONAL**

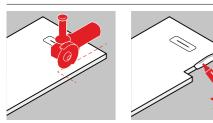
#### REPAIR KIT MADE OF:

two-component protective resin for customized cutting

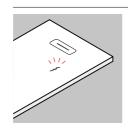
+ Repair kit ( customized pack )

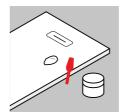
Finishing	Code	Price
Matt White	KITRNS-30	
Matt Black	KITRNS-28	

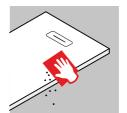
#### **CUT**

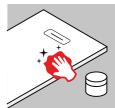


#### **REPARATION**

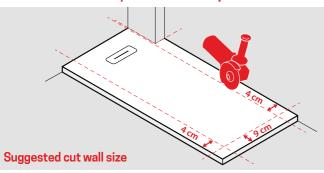








Novellini confirms the product's warranty even after the cut only if the surface was treated with a repair kit and finish



#### **CUT TO SIZE**

NOVO**SOLID** is much more than a range of products, it's a new philosophy of considering the space around you that allows you to adapt the shower tray to different situations with the ability to adjust it up to 9 cm on the long side and 4 cm on the short side.